
# BEGINIAN

Devoted to the Sheltered Gardens



STREPTOCARPUS HYBRID VAR.



Monthly Publication of the AMERI **BEGONIA SOCIETY** 

Founded by Herbert P. Dyckman, January, 1932 General Offices: 1618 Fickewirth Ave., El Monte, Calif. Affiliated with the American Horticultural Society

Annual Subscription Fee: One Dollar and Fifty Cents.	OFFICERS
Entered as second-class matter, September 21st, 1946, at the Post Office of El Monte, California,	Mrs. Mary Hazel DrummondPresident 1246 No. Kings Road, Los Angeles 46, Calif.
under the act of March 3rd, 1879.	George L. Johnson
Advertising Rates: \$3.00 per inch, one column wide. Three months discount of 5%, Six months less 10% and One year less 20%. Seasonal	W. E. Walton Treasures 1415 Acacia Ave., Torrance, Calif.
changes allowed in contracts over three months. Closing date for articles 10th of each month,	Mrs. A. N. Hartwell Corresponding Secretary 1719 Alamitos Ave., Monrovia, Calif.
and 12th for Advertisement copy.	Roy K. Dere Membership Fee 1618 Fickewirth Ave., El Monte, Calif.
STAFF Maria Wilkes Editor and Business Manager	Mrs. Frances Downing Organization Chairman The A. B. S. Round Robins, 422 Strong St. Bowie, Texas.
508 Moreno Ave., Los Angeles, Calif.	The Clayton M. Kelly Research & Nomenclatur Committee:
114 Central Street, Peabody, Mass. assistant Editors—Dr. W. C. Drummond, Prof. Le-	Mrs. Helen K. Krauss Directo Wynnewood Plaza, Wynnewood, Pa.
by Chitwood, Miss Charlotte Hoak, and Miss eggy Sullivan.	Mrs. Lillian AsheCh. Tuberous Begonia Sec 1855 33rd Ave., San Francisco 22, Calif.
LIFE MEMBERS  Mrs. Myrtle Shepherd Francis, Ferd P. Neels, Her-	Miss Charlotte M. HoakCh. Fibrous Begonia Sec 1125 Stratford Ave., So. Pasadena, California
ert P. Dyckman, J. Paul Walker, T. H. Smith, red Riedman, J. S. Williams, Dr. W. N. Caseley, rank Harrison, Harold W. Hart, Clarence A. Hall,	T. John Parker Questions-Answers Chairman 8531 W 3rd St., Los Angeles 36, Calif.
Arthur E. Nelson, Frank Reinelt, George Lawrence. HONORARY DIRECTORS	Mrs. E. Carrell Seed Fund Administrato 214 North Yale Street, Fullerton, Calif.
Ars. Annie C. Robinson Frank Reinelt	Mrs. John W. Crowder Librarian 9838 Easton Drive, Beverly Hills, Calif.
Ars. Henry H. Buxton T. H. Goodspeed George Otten  Mrs. Eva Kenworthy Gray T. H. Everett E. D. Merrill	Mrs. Jay C. Jenks Publicity Chairman 1414 Quintaro Street, Los Angeles, Calif.
HONORARY VICE-PRESIDENTS  Ars. Henry H. Buxton Peabody, Mass.	Mrs. Louise Schwerdtfeger, Director Pub. Relation Cantera Ave., Hope Ranch, Santa Barbara, Calif.
Irs. Henry H. Buxton Feabody, Mass. Irs. Lee Krauss, Wynnewood Plaza, Wynnewood, Pennsylvania	Mrs. Grace L. Bayer Chm. Speakers' Burea 907 North Pass Ave., Burbank, Calif.
Mrs. John G. Clark San Diego, Calif. Mrs. Emma M. Carleton Berkeley, Calif. Fred Willard Pasadena, Calif.	Mrs. Etta Pinnell
Tusadella, Calif.	George Lawrence Past Presiden Mrs. Sue McRae Director One Yea
Please make Membership Checks payable to American Begonia Society and address to Roy K. Dere.	Hugh W. Hixon Director Two Year J. W. Bailey Director Three Year

#### CONTENTS

Frontispiece: Streptocarpus hybrid var. (See Page 214)			
EARMARKS OF THE GENUS BEGONIA			209
FERNS FOR SAN FRANCISCO		210,	211
BEGONIAS FOR AUTUMN INDOOR DECORATION			211
SAN FRANCISCO FLOWER SHOW			211
SEED FUND FOR SEED FUN			212
KRAUSS BEGONIA BOOK CORRECTIONS			212
GLENDALE BEGONIA SHOW			
MESSAGE FROM SPEAKERS BUREAU CHAIRMAN			213
SUGGESTED BEGONIAS TO PREPARE FOR 1948 CONVENTIONGROWING EXOTIC FERNS			214
GROWING EXOTIC FERNS	215,	222,	223
SANTA BARBARA BRANCH NEWS			
DWARF CANE-STEMMED BEGONIAS WITH SKETCH	216,	217,	218
NOTES FROM ROUND ROBINS			219
TUBEROUS BEGONIAS			218
BEGONIA MAC DOUGALLI			221
NATIONAL BOARD MEETING MINUTES			224
NATIONAL BOARD MEETING MINUTES			224
CALENDAR			225

#### EARMARKS OF THE GENUS BEGONIA

By Charlotte M. Hoak, South Pasadena, California

Take your microscope and sit down to make a careful examination of your begonia flowers. You will find that you have two distinct kinds, those which bear the stamens (the male flowers), and those which bear the seed pod or ovary (the female flowers). The two kinds are borne on the same plant therefor we use the term monoecious. They are regular epigynous and produced in cymes (cymous).

The staminate flowers have, as a rule, two valvate sepals and two petals. The stamens are numerous, separate or nearly so. The perianth of the pistillate flower has two to many petaloid parts. The ovary is inferior and usually takes the characteristic membraneous three winged shape. Once in a blue moon, you find a begonia with a different kind of ovary. Look at your *B. roxburghi* or possibly some of your tuberhybridas, you will find the four winged, fleshier seed pods. Occasionally, too, you find the rarer cylindrical wingless seed pods. The usual winged seed pods are often very colorful and lend much beauty to your begonias.

The three styles in your pistillate flower are more or less branched and are surmounted by variously shaped velvety stigmas. The numerous seed are very fine.

The leaves are alternate and usually obliquely placed on their stems. The glory of these leaves is their wonderful variety of shapes, sizes and coloring. Often we classify begonias by the type of leaves, for instance the "Angel Wing" and the "hirsute" species. Some of our later garden hybrids have shown a decrease in the size and showyness of the flowers with an increase of the size and coloring of the leaves. Begonias are protean in their diversity. We have the elm leaf, the beech leaf, the form of the leaves, too, is very varied: round, peltate, heart-shaped, palmate, kidney shaped or spiraled.

Some have plain margins, others are variantly lobed or scalloped. The crested margins, such as you find in *B. Bunchi* and *B. manicata crispa* are highly prized variations from the usual plain margins. In *B. luxurians* you have many leaflets, and *B. phyllomaniaca* (B. Jessie) has whole colonies of adventitious leaflets.

In size begonia leaves vary from the leaves of *B. foliosa* with its tiny fernlike foliage to the two and three foot parasolled Mexican species. The irridescent coloring running through many shades of bronze, red and green is one of the most outstanding features of begonia foliage. Variegated leaves are not uncommon and

there are numerous silver-spotted ones: B. manicata aureo maculata and B. Templini are outstanding examples and old B. argenteo-guttata is still one of our favorite silver-spotted ones.

Begonia Calla Lilly is green and white. The leaves of B. rex cultorum are the color bearers of all the species. Their rainbow coloring through the blues, greens and reds overlaid with silver sheen or other brilliant lusters is one which beggar any adequate description.

There are other ear-marks of begonias which you may note. Among these are the heavy stipules you find at the base of the leaves, some of them delicately colored to simulate flowers as in *B. medora* and others like bits of transparent gauze. You often find bracts which are as showy as flowers.

The cymous inflorescence is very diversified like the foliage. The inflorescences of: B. scharffi, B. coccinea and B. Lucerna are outstanding in their size and coloring, but the glory of the whole group reaches a colorful climax in the flowers of the B. tuberhybrida group. This color range too, is wider than that of any other begonia group. The magnificent flowers take on the forms of the rose, the wild rose, the poppy, the fuchsia, the carnation, the camellia and the peony. In our search, far and wide, let us not forget our old standbys the B. semperflorens cultorum which truly live up to their specific name and bloom without intermission month in and month out

If you are interested in genera and want to go further in your studies, you might be intrigued to investigate that interesting synopsis of the plant kingdom in the front of the STANDARD CYCLOPEDIA OF HORTICULTURE by Liberty Hyde Bailey. The Begoniaceae are a distinct group remotely related to the Cactaceae, Loosaceae, Passifloraceae and cucurbitaceae.

A membership in the A. B. S. with The Begonian will make most acceptable Xmas gifts to your best friends and neighbors.



#### **FUCHSIAS**

AMERICA'S
FINEST COLLECTION
Catalog on Request
Evans & Reeves
Nurseries

255 S. Barrington Los Angeles 24, Calif.

#### COMPLETE SELECTION OF INSECTICIDES AND GARDEN NEEDS

#### RIGID MANUFACTURING CO. HOME AND GARDEN STORES

320 South Atlantic Blvd. LOS ANGELES, CALIFORNIA

#### Eastern Home of RARE BEGONIAS

Green Tree Princess (white trailer), ea. \$2
Green Tree Beauty (white rubra), ea. \$2
Six Rare Begonias—Our Selection
Begonia Vitamins (Our Complete
Plant Food) 5 lbs. \$2

GREEN TREE FLOWER GARDENS
5343 Green St., Germantown, Philadelphia, Pa.

# A complete organic plant food made from fish byproducts. Add cold water. Apply from pail or hose proportioner. Preferred by experts. Quick results with flowers, lawn, trees, garden, shrubs, all plants. PINT makes 20 gals. 80c ATLAS CHEMICAL CO. 1 Drumm St., San Francisco 11, Calif.



#### TRUE ORCHIDS

The following choice orchids are all ideal pot plants, for home, conservatory or patio

LAELIA ANCEPS— Very showy orchid bearing purplish rose colored flowers. 3 to 4 on a stem. Ea, \$5.50 prepaid.

I.AELIA AUTUMNALIS—Showy fragrant flowers of deep purple. A lovely orchid, easy to grow. Each \$5.00 Prepaid.

ODONTOGLOSSUM GRANDE—Borne 3 to 4 on a stem. Individual flowers about 5 inches across. Yellow, lined and spotted dark brown. Deep golden yellow throat. Each \$5.50 Prepaid.

Full Cultural Directions with Each Order



VAN NUYS NURSERY

6133 Ethel Avenue

Van Nuys, Calif.

#### FERNS FOR SAN FRANCISCO

By Lillian Ashe. San Francisco, Calif.

The San Francisco delegation to the Long Beach Convention was greatly impressed by the lavish use of Ferns for decorative purposes and as backgrounds in the lath houses they visited, while in the South. Their reports aroused interest in the culture of these plants among other members. As a result, Mr. James S. Foster, of Henry Plath & Sons, who specialize in ferns, was invited to speak at the October meeting. Mr. Foster brought along numerous specimens and delivered a highly interesting talk.

Millions of years ago, ferns and other members of their division constituted the large majority of vegetation. We largely owe to these prehistoric plants the coal and gas we burn today. It is very fortunate that some of them survived through the ages to bring beauty to our gardens.

There are two methods to propagate ferns; by spores and by division. All ferns produce spores which are on the underside of leaves or fronds. The commercial growers, in order to obtain large quantities economically, prefer to propagate by spores, in spite of the fact that it is a rather lengthy process. For an amateur it is best to purchase several named specimens and to divide them when they become large enough. In this manner a considerable number of plants can be obtained with very little difficulty. The mixture of oakleaf mold, sand, manure and top soil should be used, and fertilized from time to time with liquid cow manure. Care must be taken not to bury the crown. The rhizomes should be covered with one to two inches of soil. When planting is completed, wet thoroughly with a very fine spray and cover the surface with coarse sand.

When propagating by spores, place them in a mixture of sterilized coarse sand and peat, sprinkle as fine as possible and keep in a dark place. The spores at first produce a small flat leaf and only after several months, the first young fronds appear.

Ferns should be watered frequently, but must have good drainage to carry away excess water. They should be protected from direct sunlight and wind. Spring is the best time for transplanting as well as for pruning, when old fronds should be removed. Ferns are singularly free of pests. However, they are sometimes attacked by mealy bugs and scales. The first may be washed off by a high pressure hose; the latter eliminated by spraying with Bordeaux Mixture.

Among the best ferns for indoor plants in our locale are several varieties of Boston fern, Maidenhair, Asparagus, Holly and others. They should be kept away from direct sunlight and

## BEGONIAS FOR AUTUM NINDOOR DECORATIONS

By Mary Hazel Drummond, President The A.B.S.

Summer with its blooming glory has gone and autumn is upon us. More thought can be given to indoor decorative materials as the rainy season and the colder weather approaches. Let's bring indoors some of the beauty of our garden for these days. The Begonias in many forms present wonderful color material both in foliage and bloom for the table center and other settings in our homes. Bronzy autumn hues can be arranged with such varieties of Semperflorens as Indian Maid, Carmen, Prima donna; Christmas Cheer and Luminosa supply the contrasting hues of green, red and white. For taller subjects we have the Socotrana hybrid Gloire De Lorraine Do not these names awaken and remind you of your artistic ability to get busy with your begonia plants and arrange some pleasing effects for your Thanksgiving entertaining?

draft and watered every one to three days, preferrably from the bottom of the pot. Small specimens may be used for making dish gardens and terrariums.

Mr. Foster displayed many specimens of ferns such as Climbing Ferns, Pteris, Holly, the famous Tree Fern, Boston Fern and many others. He also showed other shade plants such as variegated Ivy, Selaginella, Aralia, Lycopodium, etc.

It is very fortunate, concluded the speaker, that the culture of ferns is very similar to that of Begonias. This permits intermingling ferns with Begonias, thus producing a very attractive effect. They are rather easy to grow, their numerous varieties of form present an everlasting beauty, their many shades of green are pleasing to the eye . . . Mr. Foster graciously answered numerous questions propounded by the audience. His talk created considerable enthusiasm among the members and many of them intend to start cultivating and collecting ferns.

Our member, Mrs. A. Hall, should be highly complimented for her first successful effort in identification of Fibrous rooted Begonias. She submitted two elaborate charts with mounted specimens and complete history as well as culture of each. This new feature introduced by our President, Mr. Irvin Kramer, also originated due to suggestions heard during our sojourn to the Annual Convention. Due to the absence of Mr. Kramer, the meeting was ably conducted by Mr. Arthur Boissier, the Vice-President. This was an exceedingly instructive meeting.

#### San Franisco Flower Show

The general consensus of opinion is that the 1947 San Francisco Flower Show exceeded all its predecessors in beauty of displays and variety of exhibits. It was held, as usual, in the Rotunda of the City Hall, August 27-28. Four local flower groups participated; the Rose, Dahlia, Fuchsia and Begonia Societies. Several Commercial growers also had elaborate displays. An additional feature of this year's show were flower arrangement exhibits which filled the entire second floor.

While in the past, the San Francisco Branch, A.B.S. usually displayed mostly the Tuberous type, this year all three main groups, Tuberous, Fibrous and Rex were well represented. Mr. Arthur Boissier, our Show Manager should be highly complimented for his efficiency and hard work in making the show such a success.

"The Horn of Plenty," our Branch exhibit, attracted enormous attention. It contained several hundred blooms arranged in an artistic manner. Among our members, Mrs. Lois Mann won the Sweepstake for the Beginners and Mrs. Hyacinth Smith, for the Amateurs. A special ceremony was held at the end of the show, when the prizes were given to winners of Sweepstakes.

The show was free to the public and attracted thousands of visitors, thus reflecting the growing interest in better gardens among San Franciscans. We alone sold almost 400 Bulletins on Begonia culture.

Mr. Glenn T. Mack, as usual, was the General Manager of the Show.

#### FUCHSIA—LA NURSERY

"Fuchsias In All Glory"

Ferns, Coleus, Ivy, Saint Paulia Violets,
And Other Shade Plants

No Catalog or Mail Orders Until
Further Notice — Visitors Welcome

3569 Atlantic Ave.....Long Beach 7, Calif.

#### Huntington Beach Tuberous Begonia Gardens

Bulbs . . Seedlings . . Blooms FORSALE

SPECIALLY PREPARED SOIL for growing all kinds of Begonias and Shade Plants for sale at all times

Order Early
Tubers for sale in Feb., Seedlings in May
No Catalogue—Price List on Request
HAZEL and R. G. (Scotty) HUDSON

PROPRIETORS
220 13th Street Huntington Beach, Calif.
Telephone 3811

"3" in "1"



A "MUST" FOR ACID LOVING PLANTS

Begonias **Fuchsias** 

Camellias Gardenias

- ACIDINE-Overcomes soil alkalinity and lowers the pH to a point within the optimum range of acid loving plants.
  - ACIDINE Loosens the soil and makes plant foods available to the feeder rootlets.
    - ACIDINE Kills snails and slugs on contact and is non-injurious to children or pets.

CONDITION YOUR SOILS NOW FOR FALL PLANTING

AVAILABLE AT LEADING SUPPLY DEALERS

Inquiries and Information Requests Invited

ACIDINE, 2240 Temple Street, L. A. 26, Calif.

Free Sample to Garden Suppliers

#### **BULB SPECIALS**

- 60 Giant Tecolote Ranunculus Mixed 60 Giant De Caen Anemones Mixed 3 Sunset Lilies (L. Pardalinum Gig). 3 Regal Lilies (L. Regale) 3 Torch Lilies (L. Umbellatum) 25 Heavenly Blue Grape Hyacinths

\$1.00 each offer . . . all 6 for \$5.00 FREE Bulb Planting Guide - in Color

BETTER GARDENS

2446 Huntington Drive, San Marino, Calif.

2 RULES for **HEALTHY TUBERS** 



When You Dig Them Up, Soak Them in

Dry Thoroughly and Then Store Them Deep in Destruxol's

PYRETOXIDE DUST NO. 15A For Information on Care of Bulbs, Write

DESTRUXOL CORPORATION, LTD. Pasadena 2, California

#### SEED FUND FOR SEED FUN

A little over a year ago I received my first issue of "The Begonian' 'and a month later I owned some begonia seeds.

This experience made me want a proper place to propagate and grow begonias, and the more I thought about it the more I wanted that place. A porch room caught my fancy and, somehow, my wife lost a room and I got a propagating room. I put in some fluorescent fixtures, arranged some benches, got some pans made so that I wouldn't drip too much water on the cork floor, and put in some soil heating cable. The hot water heat already in the room kept a good enough room temperature.

About that time I got a dividend from the "Seed Fund" in the nature of a packet of B. heracleifolia (Mexico) and started out again. This time, woe is me, I had so many seedlings that I filled several flats in the first transplanting. Then to pots and I had over a hundred of the little things. That was a warning, had I known it, of worse to come for now I received about 25 packets of seeds. These I planted and, oh, my! So many seedlings. Even after taking only the best of these I could see that I was amply supplied but I didn't realize how many I was going to end up with.

Now I have them all over the place. I've given them away to anyone who comes near and I still have an abundance. Then came a dividend in some India Rexes. I had a propagating box by now so I got off to a wonderful start because I could control the temperature and moisture. A whole flat of them appeared and I just scratched my head wondering what to do. This worry was solved by an accident. I left the outside door open and a chipmunk came in and picked this one flat to scratch in, so I have no India Rexes. They probably were just lovely things, too!

My money is on the line for more seeds for 1948. I should have my head examined because I do not have enough room, but maybe I can build some shelves above the benches. I'll do a Scarlet O'Hara and worry about that later.

Seed Fund for Seed Fun? YES, and for a lot of seedlings, too.

By Dr. Charles P. Wilson 3728 N. W. Thurman, Portland 10, Oregon Men's Garden Clubs of America

Correction:

In BEGONIAS FOR AMERICAN HOMES AND GARDENS, Mrs. Krauss had already decided to call the fibrous begonia B. Montalvo and the rex, B. Montalvo Gardens, so please correct the caption under the picture and in my article for September, 1947.

#### GLENDALE BRANCH BANQUET AND BEGONIA SHOW

By Helen H. Grigsby, Glendale, Calif.

The Second Annual Begonia Show on October 4th was beautifully staged by Mrs. Edna Korts, show chairman, and her committee. Entries were limited to the Glendale area from which our membership is drawn, and while not a large show, it very definitely demonstrated that fine begonias can be grown in the inland area in spite of climatic difficulties. One hundred sixty one plants were displayed by seventeen exhibitors, and there, were many fine collections as well as outstanding specimen plants. The judges, Mrs. Jessie Poole and Mr. W. C. Coche, made the following American Begonia Society Certificate awards: Mr. Bert Hummel, first for the best Rex in the show; Mrs. Isabel Mullen, second, and Mrs. Ward Wilson, third.

The Glendale Branch special awards were, first prize to Mrs. Wilson for the best begonia in the show, a silver star; second to Mrs. Mullen for her B. Tingley Mallet, and third to Mr. Hummel for his miniature Rex with fifty seven leaves. Mrs. Wilson with forty-seven points to her credit won the Glendale Branch trophy for points.

Two hundred twenty-seven members and guests attended the banquet. The National Board was represented by Mrs. Mary Hazel Drummond, Pres., and Messrs. George L. Johnson, Pres.-Elect, W. E. Walton, Roy K. Dere, T. John Parker, Hugh Hixon, J. B. Bailey and Mesdames A. N. Hartwell, Louise Schwerdtfeger, and Grace L. Bayer. The presidents of the neighboring branches were invited as guests of honor.

The unusual table decorations designed by Mrs. David Winans and Mrs. J. L. Sorenson were arranged by Mrs. John F. Nolan, decoration chairman and her committee. A collection of beautiful rock specimens collected over a period of years was loaned by Mr. Thomas Mullen, and these with polished palm sheaths formed the foundations and background for graceful groupings of fibrous begonia sprays and colorful Rex leaves.

Following spirited community singing led by Mr. Harold W. Hart, with Mrs. Hart at the piano, Mr. M. B. Dewar, master of ceremonies, presented a program of outstanding artistic talent.

BEGONIAS, FERNS, DISH-GARDENS, FUCHSIAS and allied garden needs

#### NICOL SHADE GARDENS

Open Sunday by App. Phone Torrey 7-4500 1035 So. Ardmore Bellflower, California

#### A MESSAGE FROM THE CHAIRMAN OF THE SPEAKERS

Grace L. Bayer, Burbank, California

Having just been appointed to the office as chairman of the speaker's bureau, I am going to make an appeal to all the members of the American Begonia Society.

We are desirous of creating a kodachrome slide lending library which will consist of slides of rex, fibrous and tuberous begonias in any setting. We are greatly in need of such a department.

Here is where you can help to make this venture a success. If you have a 35mm camera, you surely must have a few begonia slides that you would take pride in donating to this new department. I am very anxious to get this library going, as it will be a means of helping us to identify our begonias.

These slides will be available to all the branches, when and if we all do our part. I have ten slides to start, just donated by a good member.

When sending slides, please send the name of the begonia and a brief comment on each slide if it is possible. It will be such fun to watch this library grow, and from time to time I will report on its success.

Your cooperation will be greatly appreciated. Please mail all slides to Mrs. Grace L. Bayer, 907 N. Pass Avenue, Burbank, Calif.

#### SIKKIM ORCHIDS

50 Dendrobiums

50 Cymbidiums

50 Vanda coerulea

50 Cypripediums

Each Lot for **\$58.00**Posted Free by AIR EXPRESS

All different selected varieties.

Best for commercial. Prompt delivery. Plants healthy and Full Blooming size.

#### HERBAL HOME

Rhenock, Sikkim 10, India



#### RARE SEED

#### STREPTOCARPUS x GLOXINIA

Never Before Offered for Sale

Available in Beautiful Rose Shades or
Violet Blue

\$2.00 per packet (state preference of color or mixed)

#### RIVER ROAD NURSERY

Sterling S. Tompkins
P. O. Box 636 Fallbrook, California

#### SUGGESTED BEGONIAS TO PREPARE FOR NEXT CONVENTION EXHIBIT

By Charlotte M. Hoak South Pasadena, Calif.

#### POTTED SPECIMENS:

- 1. B. Argenteo-guttata
- 2. B. Lucerna
- 3. B. erythrophylla (B. Feasti)
- 4. B. Thurstoni
- 5. (B. Scharffi) B. Haageana
- 6. B. manicata aureo-maculata
- 7. B. Weltoniensis
- 8. B. Compta
- 9. B. Mrs. Wallow
- 10. B. Nelly Bly
- 11. B. Scharffiana
- 12. B. metallica
- 13. B. Duchartrei
- 14. B. Mrs. Scripps
- 15. B. Freddie
- 16. B. Druryi
- 17. B. heracleifolia
- 18. B. Sunderbruchi
- 19. B. Bunchi
- 20. B. Templini
- 21. B. Paul Bruant
- 22. B. Queen of Hanover
- 23. B. Countess Louise Erdody
- 24. B. President Carnot
- 25. B. Lesoudsi

#### HANGING BASKETS:

- 1. B. Limminghei
- 2. B. Medora
- 3. B. Marjory Daw
- 4. B. dichroa
- 5. B. sutherlandi
- 6. B. sutherlandi X corallina

Streptocarpus Hybrid Var. (See Front Cover)

The new varieties of streptocarpus hybrids are most prolific in bloom and more attractive than ever in color. They are also crossed with gloxinias—thereby imparting the best qualities of each to the other. One of the finest pot plants for outstanding decorative effects.



Listen to Mirandy Sat., KECA, 8:45 A.M. Thorough Fertilization with Perfect Ease

Likwid GRO evenly fertilizes each plant as you water. Ask your dealer about Likwid GRO today.

Price: 1 qt., 75c; 1 Gal., \$1.75

PESTLESS PRODUCTS CO. PASADENA 2, CALIFORNIA

#### **GROWING EXOTIC FERNS**

By Sylvia B. Leatherman, El Monte, Calif.

Many people think that exotic ferns are beyond their growing sphere as they have an idea that they are too hard to grow. Some are very easy subjects while others are harder to grow. If you are willing to give regular care to your ferns, you will find by studying the requirements of the different ones that you can easily grow beautiful specimen plants. Ferns are like people to a certain extent. You will find they can be very temperamental if they do not have the proper care and environment.

There is a wide range of beautiful ferns that are grown for their lovely foliage. Most of them are graceful and there is a class that have very unique leafage. Some are more hardy than others.

#### POTTING SOIL MEDIUMS

Ferns are acid loving plants and oak leaf mold is the ideal soil medium. A basic potting soil for ferns is two thirds oak leaf mold, one third sandy loam, a little sand, and a little well rotted manure. Good results can be obtained by using one half oak leaf mold and one half peat moss in place of all oak leaf mold. The potting mediums vary a little with certain species. Cleanliness in potting is very important. Have clean pots, soil, and plants. Wash the pots thoroughly with hot water and soap or sand. Rinse well and stand in the sun to sterilize and dry. Do not have the pot too wet at time of potting. Place a piece of broken pottery over the drainage hole, and fill in about an inch of coarse gravel. Over this place a layer of moss and then your potting soil. Have the soil neither too wet or too dry when potting ferns. If it is too wet it will have a tendency to cake and stay that way.

#### POTTING FERNS

When you purchase a new fern it is, as a general rule, ready for the next size pot. Upon checking the roots of this plant you will in most cases find a ball or mass of roots. With your finger tips loosen them so as to encourage them to reach out for the new soil, otherwise the plant will remain root bound. If you do not break up this ball so the roots can spread out you might just as well let it grow in the same size pot. Never over pot a fern. Keep shifting to the next size pot only until you have it in the size pot that will handle that particular species. Upon potting a fern never plant it deeper than the previous soil level. If it is a fern that has fuzzy or creeping rhizomes do not cover these with soil. This type does not need as deep a pot but requires a wider pot. Allow an inch of space between the (Continued on Page 221)

#### **BRANCH NEWS**

SANTA BARBARA BRANCH — At the October meeting Mr. A. A. Longmire, horticulturists of Carpinteria, lectured on "The Methods of Compost Making." Mr. and Mrs. Longmire have recently returned from an extended research trip which took them into Florida and the Southern States. While visiting famous nurseries and gardens they spent several days studying among the extensive plantings of the Fairchild Gardens in Florida.

Mrs. Louise Schwerdtfeger, who has served two years as President of the Santa Barbara Branch, has resigned and accepted the appointment as Director of Public Relations for the National Society. Mrs. Raymond Sommerfield, Vice President, will take over the duties of president until the November election.

#### **Bulbs By Seed from South Africa**

Cladialus	grapilie	blue		500
Gladiolus	gracins	T'ul-	D t '	 500
			Roosters'	
				 50c
Synnotia i	metelerk	ampiae		
violet 1				50c

#### MARIA WILKES

508 Moreno Ave.

Los Angeles, Calif.

# Palos BEGONIA Verdes FARM

4024 Pacific Coast Hi-Way WALTERIA, CALIFORNIA

All Types of

BEGONIAS and SHADE PLANTS
Specialty: HYBRID NERINES

11/2 miles E. of Redondo Beach, Hiway 101

#### **FERN COLLECTIONS**

Cyrtomium Rochfordianum (Hollyfern) Pellea adiantoides hastata (Cloverfern) Polysticum (Aspidium) tsussimense Strong plants from 2½" pots, ea..... 50c Large plants from 4" pots, ea.....\$1.00

Orders under \$2 please add 25c for postage

FERNS—BEGONIAS—FUCHSIAS
PELARGONIUMS and NOVELTY PLANTS

We SHIP ANYWHERE—Price List on Request
VISITORS WELCOME

#### **LEATHERMAN'S GARDENS**

925 Lee Ave

El Monte, California

#### **DWARF CANE STEMMED BEGONIAS**

By Alice M. Clark, San Diego, California

For years I have been dismayed because the blanket statement, "grown from imported German seed," is all the information we have on B. bayern, B. sachsen and B. preussen. Thwarted by this vague smothering phrase, I have evolved some theories of my own as to the origin of these lovely plants.

We learn from Mrs. Krauss's new book that our tall B. x. lucerna was obtained by Wettstein of Lucerne from B. Mme. de Charrat, a variety of B. corallina. It was distributed by Lorenz of Erfurt in 1903. In 1886, the Swiss hybridist had developed B. gloire de lucerne from B. olbia x B. Richardson's vatissima. The latter has a strain of semi-tuberous in it. B. Wettsteini, named for its originator, came from B. corallina x B. ascotiensis (a small-leaved fibrous). It was described and illustrated in a German magazine in 1885. I could not locate this old-timer here, which rather proves its reputation as a difficult doer.

Chevalier refers to B. Mme Charrat as a dwarf, bushy variety of B. corallina, similar to B. carminata, (renamed, Veitch's Carmine, by Everett). The latter is a French hybridization of B. dreigei x B. coccinea. Chevalier omits B. sachsen from his book, but discusses B. Wettsteini and B. preussen, which he seems to think originated in England, although a French plant, B. Thimotei, was the same. None of these begonias are mentioned by Fotsch and Kewensis deals only with B. carminata.

It seems doubtful that these three begonias could have been grown here from seed unless the type had been so fixed that they would come true to their German names, a difficult process. On the other hand, if they did come in from seed, one would expect them to bear American names.

Preussen is the German form of Prussia, Bayern of Bavaria, and Sachsen of Saxony. My guess is that these cognomen would have been a natural choice for one living in that vicinity. We know that Lorenz, of Erfurt, named one plant, similar to our trio, for its Swiss originator. It seems reasonable to presume that the others could have come from the same hybridizer's hand to be marketed and labeled by the same dealer. There is no proof of this, but it satisfies me as a hypothetical solution of the origin of our begonias, Nos. 1, 2 and 3.

B. bayern, at the top of our sketch panel, has the same close-coupled habit as B. preussen, at the bottom, but I chose to depict a new main shoot to show the long internodes, characteristic of the type. A like stalk on B. preussen was just putting out new branches at each joint. It will reach 3 to 4 feet in height.

Both begonias have smooth, dark-green stems with a few white dashes and thin rings at the nodes. B. sachsen, (No. 2) is the lowest grower with the same white flecks on lighter green stems and shorter, red-tinted nodes. All that are shorter on the small tip leaves, becoming as long as 2 inches on the larger foliage at the base of the branches. Those of B. sachsen are the brightest red.


These three begonias were sketched from specimens from Rosecroft, where fine bushy plants are thriving in the beds. The Robinson touch has definitely been transmitted to the Hunters!

The leaves of these begonias are easy to distinguish. B. bayern has neat, dull-white spots on the dark green surface between the veins. On the tender, reddish-tan of the new growth, these dots, which never disappear, remind you of a young fawn. B. preussen has more pink on the tip leaves, and sometimes shows a mottled effect of dark on Irish green, with russet edges. Contrary to the observation of others, I find the older leaves of this plant make it the darkest of the lot. An occasional leaf at the base will have spots. B. sachsen last plain, bronze-green foliage, with red edges. Its back is bronze-red, instead of green with a red flush, like the other two.

About 3½ by 1½ inches, is the extent of the leaves of Nos. 1 and 2, but B. bayern is a little wider at the stem end, with sharper lobes and a quick-tapered point. B. sachsen foliage is only 1¼ by 3 inches, with shallow indentations. It has a simple pattern, mindful of a miniature B. coccinea. All three begonias are upright, with spreading branches.


The male flowers of B. preussen, though only ½ inch across, are the largest and most persistent. They spray out over the plant like a pink waterfall. Sometimes the two warm-pink petals open to show a tiny pointed pair each side of pale yellow stamen. The small blooms of B. bayern, tinted rose, fall early as do those of B. sachsen, which flaunt a bright, all-over red in both flower types. All pedicels and peduncles are red.

The female inflorescence on B. bayern are the fullest and most graceful, colored a rosypink with longer pods of three even wings, tinted green in the middle section. All three plants have 5 to 6 petals of uneven size—see drawing at bottom of the page. The pistillate flowers of B. sachsen have a smaller cluster and are on a shorter stem, but their bright color makes them more pronounced. The female flowers of B. preussen are enlarged in (Continued on Page 218)



1. B. BAYERN 2. B. SACHSEN 3. B. PREUSSEN 4. B. LAWRENCE H. FEWKS

NOVEMBER, 1947 Page 217



BEGONIA JIMMIE DECKER

A new begonia hybrid in the rhizomatous group with delightful deep pink flowers.

A splendid house plant

\$1.50 each, F. O. B. Santa Barbara, Calif. Rex Begonia Hybrid seedlings, 25c each, \$2.50 per dozen, F. O. B. Santa Barbara, Calif.

RUDOLF ZIESENHENNE—Begonia Specialist

(Continued from Page 216)

1130 North Milpas St.,

the picture. Their wings are rounded at both ends. B. sachsen, 2 feet high, makes a fine border plant for gay winter color. The other two are good to combine with the tall fibrous, like B. pink shasta.

B. Lawrence H. Fewkes should have been painted alone to do it justice. Mrs. Fewkes gave the begonia to Helen Bailey of the San Diego Branch, in 1941, when it was a tiny volunteer seedling. She raised it and brought it back to the donor who thought it fine enough to name for the beloved husband who had helped her realize her dreams of begonia beauty at Montalvo Gardens. The plant we have sketched came from there. It is not just another begonia; it has a distinction and personality that makes it outstanding and easy to recognize.

Sturdy and upright, like B. preussen in height, B. Lawrence H. Fewkes has green stems, petioles peduncles and leaves, without any red tint except, in the new growth. The leaves are 5 by 2½ inches, shining, toothed and beautifully waved. Short petioles make the leaves overlap so their form is hard to see

in the painting. Some show a dark netting of veins over a light green ground and all have faint hollow spots, like stars fading in the sunrise.

Ŝanta Barbara, Calif.

The staminate bloom is the same size as B. preussen, but a cream color, tinted with rose. The pedicels are only faintly red. The peduncle is barely long enough to hold the blooms above the foliage. Clusters have fewer and smaller flowers but the lovely salmonpink bloom, produced freely at every axil, form a showy, compact head. The overy is little more than ½ inch long, with even wings and a lighter color over the seed-pod, centered with a fine line of red. The 4 to 5 petals, all the same size, are short and rounded. They open up fully to show the yellow stigma with red pistils.

Last year, a bushy plant of B. Lawrence H. Fewkes bedded out at Montalvo was a bower of begonia bells, as colorful as semperflorens, carrying its bloom late into winter in the best tradition of this type. It is hardy and easy to raise. Grow these miniature bamboo begonias to give rosy accents to your fall and winter gardens.

#### **Notes From Round Robins**

By Frances Downing, Bowie, Texas

BEGONIAS: Often, so called "fussy" begonias, are that because they have an especial need of extra drainage. A Fla. member grows her difficult begonias in flint gravel and feeds them Milorganite and Chatelier's Food . . with splendid results. A Kansas member is very successful in starting her begonia cuttings directly in the ground on the north side of the house with her lillies, ferns and other shade-loving plants. Each Fall this bed is mulched heavily with pine needles.

The Mass. Director has several begonia hybridizers in her Robins who are ready to introduce their new plants. Some of them are having unusually fine results with plants in their home-greenhouses heated with natural gas.

CYCLAMEN: It seems that cyclamen are tolerant of both acid or alkaline soil conditions. In Calif. a member grows her cyclamen in the lathhouse alongside tuberous and other begonias in acid soil and they are doing very well. On the contrary, a New Yorker who also grows lovely plants has to use water that is sufficiently "limey" to cause mineral deposits on the tea-kettle. Another fact that makes us realize the adaptability of these plants is that while the New York blooms were pressing against a frosted window, the California cousins were blooming in their lath sheltered garden house. A scattering of blooms through eight to nine months of the year is to be expected from cyclamen but the free flowering season is in the winter when they put on a lovely show.

While it is generally conceded that it takes from twelve to eighteen months to bring these plants into bloom from seed, every enthusiast finds it much worth while to extend a collection in this cheap and interesting manner.

EPIPHYLLUMS: The propagation of these plants by cuttings is successful only if one follows a few set rules. The cuttings of "leaves" are best if only about six to ten inches long. After being trimmed they should be left in a warm, dry, shaded spot for two weeks, or until a callus forms over the cut end of the "leaf." This callus helps to prevent rotting while in the rooting medium. Many use plain sand as rooting medium which must be barely moist, placed in a warm spot but out of the sun. Within a month remove from the sand and scan carefuly for any rot or soft places which must be removed and the cut surfaces liberally dusted with sulphur. The cutting must then be left out of the sand, or sand and leafmold, or vermiculite, or whatever medium one is using until it has dried

#### **TUBEROUS BEGONIAS**

By Eva B. Meyer

THEODOSIA BURR SHEPHERD Branch of the American Begonia Society learned some unusual methods of treating tuberous begonias, when they listened to R. G. (Scotty) Hudson at their last meeting.

Mr. Hudson, who specializes in begonias for use in corsages, explained how he leaves the tubers in the pots until December or January then digs them but leaves the roots on them. He then stores them in flats until about March when he places them in the soil mixture which he has had in compost for at least three months.

He explained that begonias grow with their roots spread out, and therefor need a wide space instead of a deep narrow space to grow in. He recommended an eight or ten inch pot.

His method is to place them in the pot where they are to grow with enough fertilizer to carry them through the season. He does not feed his plants otherwise.

If buds drop, the chances are they are too wet, or are too shady.

The President appointed the nomination Committee.

After a report of the picnic, which was held at Camp Comfort, in honor of the Charter Members, Mrs. A. C. Hodgins was presented with a gift by the Charter members.

The year book will be printed in December, so all members must have their dues paid in full by the December meeting.

a little, usually a few days, and replant by tying the cutting to a lable then push the lable into the rooting medium deep enough for the cutting to just touch the soil substitute. When it is rooted, in a few weeks, it may be transplanted to the regular soil mixture with very good drainage. Never pot an Epiphyllum until it is well rooted. These plants are gross feeders but must not be fed until the root system is big enough to handle it.

The best time to root these cuttings is during their active growth. Cuttings taken after August usually refuse to root until the following spring.

#### OUT-OF-THE-ORDINARY BULBS AND ORCHIDS

Our 1947—1948 Catalogue Just Off the Press—Your Copy Awaits You

#### **OAKHURST GARDENS**

345 West Colorado Street-Arcadia, California

Begonia MacDougalli was collected in 1946 by Mr. Thomas MacDougall, a plant collector of New York, as specimen C-40, on the leveler areas at the foot of Cerro Carrizal, on Rancho Aguajito in the Ocozocoatula rain forest in the state of Chiapas, Mexico. The Rancho is two miles northeast of Filadelphia, which is half way between Ocozocatula and Quechula. The plant was sent to me for study and it produced a cyme of white flowers last spring. In March of this year Mr. MacDougall again collected this plant in the same area and to quote from his letter, "C-40 is found on the leveler areas at the foot of Cerro Carrizal, in less than full shade, and in rich dark soil among other herbs and shrubs. B. imperialis Lem. is very plentiful, usually growing on limestone rocks, and other begonias are "scandens," nelumbifolia, and heracleifolia. The plant photographed was moved from the herbage in which it grew to a more open spot a few yards to one side. A flower stem on this plant, though still without open flowers, measured 264 cm. (about 8½ ft.) from the base to the tip of the buds. The several plants lifted had comparatively small tuberous like rhizomes, and in all the plants observed, the leaf and flower stems come directly from the ground level—or nearly so."

This plant grows lower down on the same slopes of the mountain that B. Mazae, Zies. was found (see The Begonian, August, 1947, page 152). In its native habitat Mr. MacDougall noted that fully developed leaves had nine leaflets and each one had a prominent side lobe. The leaves he collected in the wilds were used to write the description. It is interesting to note that when the plant was first received by me I thought that the plant was a variety of Begonia caroliniaefolia Regel because of the compounded leaf and I was surprised to receive the typical leaves this year for they are unlike the leaves on the small plant. As time has gone by and the plant has grown, it is gradually developing leaflets with the large lobes. The leaves are alternately feather nerved up to

verned. The immature leaves are not symetrical but are lance-like in outline but curved somewhat a sickle: These leaves have about 15 nerves on each side of the mid-rib. The tremendous height of the flower stem makes this plant very unique. Leaves themselves are two feet in diameter or more. Little

themselves are two feet in diameter or more. Little propagation has been done with this plant but I have learned that leaf cuttings will produce plants. I am retaining all the leaves on the plant in an effort to produce a tall flower stem.

The plant can in no way be considered a variety of caroliniaefolia Regel to which it is most closely allied. The flowers, the basis of classification, are very different. MacDougalli has the largest wing of the capsule very broad and is 8 m.m. long and is quite triangular with a blunt tip. The stigma is only slightly grown out at the base and has two lobes, each of which make a full twist. The connective in the anthers is pointed. The filaments are about one-fourth the length of the anthers. The stem is a rhizome without woody tissue and it grows along just under the soil surface. In caroliniaefolia the largest wing is very low, 4 m.m. and rounded and not much larger than the smaller two wings. The lower half of the stigmas are united and

rounded and not much larger than the smaller two wings. The lower half of the stigmas are united and the branches are only twisted half a turn. The connective in the anthers is blunt. The filaments are about as long as the anthers. The stem is erect or slanting and there are very woody fibers present.

Mr. MacDougall has collected plants in Mexico for a number of years. During his trips of 1945-1946 and 1946-1947 he obtained many beautiful and outstanding begonias. Some of them are proving to be new to science. Because of his untiring efforts to bring back seeds and plants of his beautiful discoveries so we may all enjoy them, I believe it is only fitting to name this unusual begonia in his honor. in his honor.

The membership chairman will appreciate your renewal NOW, before Christmas.

Begonia (Magnusia Kl.) MacDougalli Ziesenhenne spec. nov. herbaceus perennis; caule rhizoma carnosus non lignosus, prostratus, subterraneus, 6 c.m. lata, 20 c.m. longa, rotundus in seco, viridis, opacus, nudus, caule ciatrex ferrugineus promiaere, stipulis cuatex ferrugineus promiaere; stipulis crassus, deciduus, triangularis, 3.5 c.m. longis, 3.5 c.m. latis, price acutic magniplus integer. apice acutis, marginibus integer, supra carinatus, serratus, apice extendere ultra lamina terminatus, in pilis, subtus nudus, nitidis, nervos mirb, viridis, oblongus, guttatus viridis albescens; petiolo erectus, 97 c.m. longus, 2.4 c.m. in seco as basis, rotundus processor pr 97 c.m. longus, 2.4 c.m. in seco as basis, rotundus in seco, nitidis, glaucus ultimus carneus, oblongus guttatus viridis albescenes, rarus, fuscus villosus; folium digitaus compositus 7-10 foliolum, carnosus, foliolum, 25 c.m. longo, 10 c.m. lata, asymmetricis, lanceolato-falcatis, bi-lobis, apice longo acuminatus, marginibus serratus, supre viridis, nitidus, nudus, subtus opaque viridis, nervos alternatus penniformis 1-8 nervo, 9 nervo bifidus 40 gradus illino mmis penniformis alternatus, nervos 15, majoribus lobos 16 c.m. longo, minoribus 10 c.m. longo; foliolum immaturus herba lanceolato-falcatis non lobis, nervos alternatis penniformis. In immaturus foliolum subtus nervos fuscus villosus; inflorescentis cymis; pedunculis axilaribus erectus 246 c.m. plus elatus, 4 c.m. plus in seco ad basis, rotundus in seco, nitidis, glaucus ultimus carneus, oblongus guttatus viridis albescens, rarus fuscus villosus; bracteis alacer deciduis, papyraceus; tepalis masculinis tatus viridis albescens, rarus fuscus villosus; brac-teis alacer deciduis, papyraceus; tepalis masculinis 2 albus, rotundus 1 c.m. lata, 9 m.m. longa, stami-nibus 19, liber; antheris oblongis, connectivo pro-ducto, acutus, filamentis vic proferre; tepalis femi-neis rotundus 10 c.m. lata, 9 m.m. longa; stylis 3, bipartatis, stigmatibus uni spiraliter, stigmatibus-papillis forma continuus fascia externus; placintus bilamellate, undique ovuliferis; ovario ellipsoideus, capsula inaequaliter 3-alata, 2 minoribus linaris, majoribus triangulatus, apice obtusus. majoribus triangulatus, apice obtusus.

The membership chairman will appreciate your renewal NOW.

#### BULBS SPRING FLOWERS

**OUTSTANDING RARE DAFFODILS** COLORFUL TULIPS IRIS, FREESIAS ANEMONES, RANUNCULUS LILIES, GLADIOLUS

and many others

**Highest Quality and Top Size** 

Write for Free Bulb Price List

#### PAUL J. HOWARD'S

California Flowerland

11700 National Boulevard

LOS ANGELES 34

CALIFORNIA

#### CINERARIA SEED

Campbell's Giant Flowered Hybrids

Immense flowers in shades of blue, rose, pink, lavender, salmon and white, or semi-dwarf plants.

Pkts. 50c postpaid Ask for our Reference Garden Catalog

#### CAMPBELL SEED STORE

Pasadena 1, California Department B

### CALIFORNIA Liquid Fertilizer A PLANT FOOD OF QUALITY

8-8-4 Promotes General Growth 2-10-10 (Acid Food) Develops Fruits and Flowers

Acidate, Corrects Alkalinity
Plant foods so potent that one teaspoonful
in a quart of water feeds your plant for
a month

For sale at all nurseries and garden supply dealers

Manufactured by the
California Liquid Fertilizer Co.
34 Pico Street, Pasadena 2, Calif.

## BEGONIAS and FUCHSIAS NEED NITROHUMUS!

Commercial and hobby growers are getting better flower and foliage color, and stronger plant structures since using NITROHUMUS in their potting soil.

The answer is in the milder but longer lasting organic food, and soil building humus contained in every bag of Kellogg's NITROHUMUS Fertilizers.

Use NITROHUMUS freely in potting and top feeding. Available at nurseries and garden supply dealers. Write for descriptive folder to Dept. 1B

#### KELLOG SUPPLY CO.

204 Sepulveda Blvd. Wilmington, Cal. Phone Terminal 4-6479

# KELLOGG'S MTROHUMUS. FERTILIZERS

(Continued from Page 215)

top of the pot and the soil level for watering. Be careful and do not cover the crown.

#### WATERING FERNS

Ferns like moisture. This does not mean they want to be soggy. They require frequent watering and must not be allowed to dry out. Do not wet the foliage often as this has a tendency to turn it brown. House ferns require a moist atmosphere and this can be brought about by the steam of boiling water. Many people in the eastern states set a pan of water on their radiators. The steam brings about the right humidity. A good way to grow ferns is to use a pot or redwood box two to four inches larger in diameter. In the bottom of this place a piece of broken pottery over the drainage hole and on this place a layer of pot sherds or coarse gravel. Set your potted fern on this and between the space of the two pots gently pack sphagnum moss. This will retain the moisture around the pot and keep the roots cool. Pots dry out very fast and the roots around the sides of the pot become dry and consequently your plant will suffer. Never let your plant remain standing in a saucer of water.

#### FEEDING FERNS

Feeding ferns is very important as they are heavy feeders. There are several liquid fertilizers on the market that are very good. In using liquid fertilizers be sure that the soil is watered thoroughly before applying fertilizer. Never use it on a dry soil and feed only weak solutions. It is better to feed less often rather than feed seldom and strong. Blood meal is very good for ferns. It promotes good color and this feed is important if you wish a beautiful fern. Use one teaspoon every six to eight weeks. Do not use blood meal at the same time as a liquid fertilizer feeding, but use in place of one of these feedings. Sprinkle the blood meal around the soil at the edge of the pot and water immediately. In watering it will penetrate to the roots. It is never wise to work around the soil of your ferns as they have many tiny surface feeding roots.

If you should be unfortunate to live in a district that has alkaline water you can help correct this by the use of chemicals on the market which are added to the water. Many people use rain water and some people in the cities buy artesian or distilled water.

Ferns do not require too much sun. Some will take more than others. They do want good light. If you are growing your fern as a house plant, place it in a window that gets good light but back far enough so that the sun's rays do not strike it.

(Continued on Page 223)

# Meissner Basket

**FULL O' FRUIT PAC** 

\$5.95

 $\stackrel{\wedge}{\sim}$ 

\$7.95

A XMAS GIFT THAT LASTS

\$10.95

THAT LASTS
THE
WHOLE YEAR

THRU

The Choicest Fruit in the Nicest Basket is the Key to The Loveliest Christmas Super Pac \$23.85 (One of Each)



California's most uniquely designed Redwood hanging basket filled with the CHOICEST Oranges, Limes, Grapefruit, Tangerines, Walnuts, Dates and your choice of Avocados or Delicious Pure Preserves, exquisitely packed for Xmas joy. Lined with Green Moss and ready for planting. Complete with hanger.

**AVAILABLE ONLY AT NURSERIES & GARDEN SUPPLY DEALERS IN SOUTHERN CALIFORNIA** 

Place Your Order Now—There Is a Limited Supply This Year

For Information Call Oregon 81040 Packed and Shipped by Three Way Distributors 10500 S. Prairie Ave. Inglewood, Calif.

#### SHIPPED PREPAID

ANYWHERE IN THE

CONTINENTAL U. S. A. EXCEPT FLORIDA

#### COMBATTING INSECTS

Spraying your ferns at regular intervals with a good insecticide is important and will keep them clean and healthy. During cool weather a spray with an oil base is very good as this will prevent scale which ferns are very subject to if not kept clean. A nicotine spray is used to prevent aphids. Ferns are badly damaged by thrips and red spider during periods of low humidity, mostly July and August, in which case the fronds of some ferns turn creamishbrown and the leathery textured leaves turn gray. For this condition DDT is a specific, but it may damage your plant. It is easier to keep the insects off the plants than to remove them after they have become established. Have a regular spraying routine and use the sprays weaker than you would on hardier plants. Worms will destroy your soil. There are a number of ways to prevent them, among which are to use napthaline flakes and vaporite, placed in bottom of pot.

#### **GROWING BASKET FERNS**

Ferns grown in hanging baskets are very beautiful and showy. Use ferns that have creeping roots for this purpose. They love to creep in the damp moss that you use to line your basket. Line the wire basket with a heavy layer of sphagnum or green moss. Have your moss damp when you are working with it and it will be easier to work. After you have lined your basket place a four inch pot in the center and fill the basket and pot with the proper potting soil. This soil should be packed quite firmly between the pot and basket. Water this and let it stand a few days. Remove the pot from the center and you will have the space all ready to receive your four inch potted plant. I find it best to grow the plant in a four inch pot and have a good root system and then shift it to a basket. It will then take hold and grow right on. You can grow a beautiful fern ball as the roots will creep over the edge of the basket and cover the moss on the outside of the basket. If you have the patience and are willing to care for these baskets you will never regret the extra care, as a well grown basket fern is worth a great deal more than the effort and work given to them. The foliage is very beautiful and the luxuriant beauty gives much pleasure. When watering these baskets be sure to use a very slow stream of water so as not to wash the soil through the basket. A certain amount of soil leaches out even with a slow stream of water and should be replaced ever so often. Use the same potting mixture and place a light layer on top of your basket.

The membership chairman will appreciate your renewal NOW.

# SPOONIT

#### **RELIEVES ALKALI INDIGESTION**

Your potted plants NEED SPOONIT after a long season's diet of alkaline water. SPOONIT softens the action of harmful tap-water salts and provides rich, liquid nourishment.

Send 3c stamp for trial can, or a dollar bill for 32 ounce can; postpaid to your door (this includes Calif. sales tax).

#### **PLANTSMITH**

Box 818

Palo Alto, California

#### PLANT BULBS FOR SPRING COLOR

LEUCOJUM vernum (Snowflake) for long blooming, each, 10c; per doz. 98c Scilla campanulata mixed colors,

in deep shade, each 10c; doz. 98c Soleil D'or Narcissus for house pots

each 20c; doz. \$2.00
Babiana coerulea ....................... doz. 60c
Sacred Lily of China, ea. 15c; doz. \$1.50
Madonna Lilies........ each 49c; 3 for \$1.25

Please add 25c for mailing plus Calif. tax.

WINSEL-GIBBS NURSERY

1955 W. Florence Ave. TW. 1564 Los Angeles 44, Calif.



THE LARGEST ASSORTMENT AND FINEST NEW DEVELOPMENTS

of the

PACIFIC STRAIN

of

#### TUBEROUS BEGONIAS

Write for Catalog

#### **Vetterle and Reinelt**

Capitola, California

#### MEETING NATIONAL BOARD, A.B.S. Sept. 22, 1947, Mary Hazel Drummond, President, presiding CONDENSED MINUTES:

Board members present: Mrs. Drummond, Messrs. Walton, Johnson, Dere, Bailey, Hixon, Mesdame Schwerdtfeger, Wilkes, Hartwell. Branches present by Representative Directors San Gabriel Valley, Foothill, Inglewood, Hollywood, Santa Barbara, Pasadena, Parent Branch, North Long Beach Pasadena, Parent Branch, North Long Beach Branch, Glendale. Meeting called to order at 8 p.m. Reading of

Minutes dispensed with.

Reports of Editor, Membership Fees Chairman, and Treasurer read and on motion accepted as read and made a part of the Minutes.

A report from the Public Relations Director, Mrs.

Louise Schwerdtfeger, was read.

Louise Schwerdtfeger, was read.

The newly appointed Chairman of SPEAKERS BUREAU, Mrs. Grace Bayer, reported she has possibility source of many colored slides but will not be prepared to say more until next meeting. She desires all PROGRAM CHAIRMEN to send her names and addresses of all available speakers in their districts. Suggestions will be appreciated.

The Librarian reported the Krauss book is going very well. It is greatly appreciated when Branches send orders for books direct to her.

The Foothill Branch representative reported they are sending 50 REX BEGONIAS to Mr. Dyckman to be sent to The Naval Hospital in Long Beach. Other branches also are planning to send some Rex begonias in 6-inch pots.

begonias in 6-inch pots.

#### BRANCH REPORTS

Mr. Hixon for North Long Beach; Last meeting Mr. Roberts spoke on Ferns. Splendid talk and much enjoyed.

much enjoyed.

Parent Branch; Changed our meeting night but same place. Miss Callon for Hollywood; Miss Hoak reviewed Krauss book. Most interesting. Louise Schwerdtfeger for Santa Barbara; Election of officers coming up soon; installation in December. Special meeting for next month.

cial meeting for next month.

Dr. Drummond for Santa Monica Bay; Mr. Hart on making compost; much enjoyed. Mrs. Kortz for Glendale; Our Flower Show principal item of interest, expect to have a nice show. All Branch Presidents are invited to be our guests at the banquet. Mr. Washburn for San Gabriel Valley;

Fard Masle our lest speaker; gaye a very pice talk. rresidents are invited to be our guests at the banquet. Mr. Washburn for San Gabriel Valley; Ferd Neels our last speaker; gave a very nice talk; our next meeting at Mr. Gridlian's Gardens with Murray Hawkins speaking on cymbidiums. Everyone invited; picnic dinner. A special feature to make some money for the Annual Convention next year will be a spreial drawing on a fine cymbidium which Dr. Lauder donated for this purpose. Mr. Frost for Inglewood: No speaker last meeting; white elephant sale realized \$60.00.

Mr. Bailey, Pasadena Branch; Had a good speaker from World Spray Co.

Treasurer Walton read his "Proposed Budget" for the year '47-'48 and explained in detail how he had arrived at his estimates. After expressions of confidence in this "Proposed Budget" and the very fine work Mr. Walton was doing, George Johnson offered the following motion, seconded by Maria Wilkes: "I move that the Proposed Budget for the year '47-'48 be accepted." CARRIED UNANI-

year '47-'

President appointed a committee of three George Johnson (Chairman), Mr. Walton and Maria Wilkes - - to go into the matter of special adver-tising matters and report to the Board at the next

meeting.

President appointed George Lawrence (Chair man), Maria Wilkes, George Johnson, Harold Hart, Dr. Drummond and Bill Walton as a special committee to consider the publication of special bulletin material, and asked to have a report at the next meeting.

next meeting.

Auditors for the books and accounts of the Treasurer reported as follows:

"We the Auditing Committee have examined the books and accounts of our Treasurer up to date and find them correct and wish to compliment the Treasurer on his reports."

President Elect Johnson reported on his efforts to establish a branch in Victoria, B.C.; his visit to the Woodriff Gardens at Harbor, Ore., and at home of the President of the Humboldt Co. Branch. Humboldt Branch reports a membership of about Humboldt Branch reports a membership of about

STATEMENT OF THE OWNERSHIP, MANAGE-MENT, CIRCULATION, ETC., REOUIRED BY THE ACT OF CONGRESS OF AUGUST 24, 1912, AS AMENDED BY THE ACTS OF MARCH 3, 1933, AND JULY 2, 1946
Of The Begonian, published monthly at El Monte, California for September, 1947.
State of California
County of Los Angales—se

County of Los Angeles-ss.

County of Los Angeles—ss.

Before me, a notary public in and for the State and county aforesaid, personally appeared Maria Wilkes, who, having been duly sworn according to law, deposes and says that she is the Editor and Business Manager of The Begonian and that the following is, to the best of her knowledge and belief, a true statement of the ownership, management (and if a daily, weekly, semiweekly or triweekly newspaper, the circulation), etc., of the aforesaid publication for the date shown in the above caption, required by the act of August 24, 1912, as amended by the acts of March 3, 1933, and July 2, 1946 (section 537, Postal Laws and Regulations), to wit:

1. That the names and addresses of the publisher, editor, managing editor, and business managers are:

and July 2, 1946 (section 537, Postal Laws and Regulations), to wit:

1. That the names and addresses of the publisher, editor, managing editor, and business managers are: Publisher, El Monte Printers, 131 Lexington Ave., El Monte, Calif. Editor, Maria Wilkes, 158 So. Oxford Ave., Los Angeles. Managing Editor, Maria Wilkes, after October 6th will be 508 Moreno Ave., W.L.A.

2. Business Manager, Maria Wilkes, after October 6th will be 508 Moreno Ave., W.L.A.

2. That the owner is: (If owned by a corporation, its name and address must be stated and also immediately thereunder the names and addresses of stockholders owning or holding one per cent or more of total amount of stock. If not owned by a corporation, the names and addresses of the individual owners must be given. If owned by a firm, company, or other unincorporated concern, its name and address, as well as those of each individual member, must be given. If owned by a firm, company, or other unincorporated concern, its name and address, as well as those of each individual member, must be given.]

The American Begonia Society, Inc., 1618 Fickewirth Ave., El Monte, Calif. Mrs. Mary Hazel Drummond, President, 1246 No. Kings Road, Los Angeles, George L. Johnson, President Elect, 1320 Ramona Road, Arcadia, Calif, W. E. Walton, Treasurer, 1415 Acacia Ave., Torrance, Calif.

3. That the known bondholders, mortgages, and other security holders owning or holding 1 per cent or more of total amount of bonds, mortgages, or other security holders owning or holding 1 per cent or more of total amount of bonds, mortgages, or other security holders are: None.

4. That the two paragraphs next above, giving the names of the owners, stockholders, and security holders and security holder appears upon the books of the company as trustee or in any other fiduciary relation, the name of the person or corporation for whom such trustee is acting, is given; also that the said two paragraphs contain statements embracing affiant's full knowledge and belief as to the circumstances and statements embracing affiant's full knowledge and belief as to the circumstances and conditions under which stockholders and security holders who do not appear upon the books of the company as trustees, hold stock and securities in a capacity other than that of a bona fide owner; and this affiant has no reason to believe that any other person, association, or corporation has any interest direct or indirect in the said stock, bonds, or other securities than as so stated by him. stated by him.

MARIA WILKES, Editor. Sworn to and subscribed before me this 10th day of September, 1947 ELECTA B. HENRY, Notary Public. (My commission expires 10.13-47).

Mrs. Grace Bayer, Chairman, Speaker Bureau, will be looking for your offer of slides and notes for this new service to our member clubs. Subjects may be any shade plant or planting and begonias of all kinds. Black and whites also acceptable.

with an attendance at their meetings of over 65 with an attendance at their meetings of over 100, some coming from a distance of 100 miles as their membership is scattered over a large area. Editor talked on the importance of having a course on Judging in Flower Shows and of Methods for growing plants for exhibits. Meeting adjourned to meet again Oct. 27th—watch the calendar in the Begonian.

Respectfully submitted.

GONDA HARTWELL, Sec.

#### Meeting Dates and Places

The next meeting of the American Begonia Society Board will be held in the Clark Hotel Grill Room, Hill Street, Monday, Nov. 24th, 6:30 p. m.

BELLFLOWER BRANCH
1st Monday, Nov. 3, 7:30 p. m.
Washington Street School Cafeteria
Sec.: Mrs. Edna Leistner, 610 Nichols Street
Bellflower, Calif.

THEODOSIA BURR SHEPHERD BRANCH 1st Tuesday, Nov. 4, 7:30 p. m. Alice Bartlett C. H., 902 E. Main, Ventura, Calif. Mrs. Harry Meyer, Secretary, 111 Leighton Dr.

SAN FRANCISCO BRANCH 1st Wednesday, Nov. 5, 7:30 p. m. American Legion Hall, 1641 Taraval St. Sec.: Mrs. Walter Ashe 1855 33rd Ave., San Francisco 22, Calif.

SANTA MONICA BAY BRANCH
1st Wednesday, Nov. 5, 7:30 p. m.
University High School Horticulture Dept.
11800 Texas Ave., West Los Angeles
Mrs. Denman Bemus, Secy.-Treas.
345 So. Santa Anita Ave.
Brentwood, Los Angeles 24, Calif.

ORANGE COUNTY BRANCH

1st Thursday, Nov. 6, 7:30 p. m. Farm Bureau Hall, 353 So. Main St., Orange. Doris Burdick, Sec.-Treas., Rt. 4, Box 296, Anaheim, Calif.

FOOTHILL BRANCH
1st Friday, Nov. 7, 8 p. m.
Woman's Club House, 1003 Azusa Ave., Azusa
Mrs. James M. Reed, Secretary
643 No. Wabash Ave., Glendora, Calif.

NEW YORK SUBURBAN BRANCH 2nd Sunday, November 9th, 2 p. m. Crestwood Branch, Yonkers Public Library, N. Y. Sec.-Treas.: Mrs. Norman Hedley 71 Willard Terrace, Stamford, Conn.

LA MESA BRANCH

2nd Monday, Nov. 10, 8 p.m. La Mesa Grammar School, La Mesa, Calif. Sec.-Treas.: Dr. Constance Holmes 133 Prescott, El Cajon, Calif.

NORTH LONG BEACH BRANCH 2nd Monday, Nov. 10, 7:30 p. m. Houghton Park Club House Harding & Atlantic, No. Long Beach Mrs. Harry H. Boyd, 5670 Walnut Ave. Long Beach 5, Calif.

HUMBOLDT COUNTY BRANCH

2nd Monday, Nov. 10, 6:30 p. m. Lanes Memorial Hall, 1st Christian Church Sec.-Treas.: Dorothy Lark Box 16, Scotia, Calif.

PASADENA BRANCH

2nd Tuesday, Nov. 11, 7:30 p. m. Pasadena Public Library Lester F. Harrell, Sec.-Treas. 668 Bellefontaine St., Pasadena, Calif.

RIVERSIDE BRANCH
2nd Wednesday, Nov. 12, 8 p. m.
Mrs. T. W. Gall, Sec.-Treas. 4518 Bandini Ave., Riverside Calif.

HOLLYWOOD BRANCH
2nd Thursday, Nov. 13, 7:30 p. m.
Plummer Park, 7377 Santa Monica Blvd.
Mrs. Vera Lynde, Rec. Sec.
1030 N. Orange Grove Ave.
Los Angeles 46, Calif.

SANTA BARBARA BRANCH
2nd Thursday, Nov. 13, 7:30 p. m.
Community Institute Centre
Room 5, 914 Santa Barbara St.
Santa Barbara, Calif.
Mrs. E. H. Mercer, Secretary 2019 Bath St., Santa Barbara, Calif. INGLEWOOD BRANCH

2nd Friday, Nov. 14, 8 p. m. 325 No. Hillcrest, Inglewood, Calif. Mrs. Laura Crandall, Secretary 2730 Redondo Blvd., Los Angeles 16, Calif.

EVA KENWORTHY GRAY BRANCH 3rd Monday, Nov. 17 Community House, LaJolla Tillie Genter, Sec.-Treas. 7356 Eads St., LaJolla, Calif.

PHILOBEGONIA CLUB BRANCH

Irregular Meetings May T. Drew, Pres. Box 331, Narbeth, Pa.

SO. ALAMEDA CO. BRANCH

3rd Thursday, Nov. 20, 8 p. m. Scout Room, Markham School, Hayward, Calif. Sec.-Treas.: Mrs. Dorothy Bayliss 26706 Monte Vista Dr., Hayward, Calif.

SAN DIEGO BRANCH

4th Monday, Nov. 24 Hard of Hearing Hall, 3843 Herbert Ave. Mrs. A. P. Carlton, Sec.-Treas. 624 Arroyo Dr., San Diego, Calif.

MISSOURI BRANCH 4th Tuesday, Nov. 25, 2 p. m. Mrs. Bruce Dill, Secretary 3715 Harrison, Kansas City, Mo.

MIAMI, FLORIDA, BRANCH 4th Tuesday, Nov. 25, 8 p. m. Simpson Memorial Garden Center Mrs. W. G. Coffeen 1742 S. W. 10th St., Miami 35, Fla.

WHITTIER BRANCH
4th Tuesday, Nov. 25, 8 p. m.
Union High School, Room 19
Lindley Ave. Entrance, Whittier, Calif.
Madeleine Hall, Secretary
509 Friends Ave., Whittier, Calif.

EAST BAY BRANCH

4th Tuesday, Nov. 25, 7:30 p. m. Council Chambers, Berkeley City Hall Mrs. Emma Carlton, Secretary-Treas. 1430 Oxford St., Berkeley 9, Calif.

MARGARET GRUENBAUM BRANCH Mrs. W. E. Jones, Sec., Willow Grove, Pa.

GLENDALE BRANCH

4th Tuesday, Nov. 25, 8 p. m. 329 No. Brand Blvd., Glendale, Calif. Charles Richardson, Secretary 1441 Fairfield, Glendale 1, Calif.

SAN GABRIEL VALLEY BRANCH
4th Wednesday, Nov. 26, 8 p. m.
Masonic Temple, 506 S. Santa Anita Ave.
Mrs. Myrtle Jones, Secretary
132 May Ave., Monrovia, Calif.

LONG BEACH PARENT CHAPTER
Third Tuesday, Nov. 27, 7:30 p. m.
Robert Louis Stevenson School, 5th & Atlantic
Cafeteria, Lime St. Entrance, Long Beach, Calif.
Sec.-Treas.: Mrs. E. G. Arbuckle
5932 Seville Ave., Huntington Park, Calif.

SANTA PAULA BRANCH

4th Thursday, Nov. 27, 7:30 p. m. Memorial Hall High School Mrs. C. F. Crang 907 Pleasant St., Santa Paula, Calif.

ALFRED D. ROBINSON BRANCH
4th Friday, Nov. 28, 7:30 p. m.
Loma Portal School
3341 Browning St., San Diego, Calif.
Mrs. J. P. Stibolt, Secretary
3738 Wawona Drive
San Diego 7, California

SANTA MARIA BRANCH
Sec.-Treas.: Mrs. Peter Mehlschau
NEW ENGLAND BRANCH
Mrs. M. W. Stewart
224 Armington St., Edgewood, R. I.

# POSTMASTER PLEASE NOTIFY ROY K. DERE 1618 FICKEWIRTH AVE. EL MONTE, CALIFORNIA OF ALL CHANGES RETURN POSTAGE GUARANTEED



65 handsome photographs; 7 full-page line drawings; 10 full-page genealogical charts "The most complete book on begonias for American gardens yet published."

—The Booklist

# Begonias

#### FOR AMERICAN HOMES AND GARDENS

By Helen K. Krauss

For exciting variety, colorful foliage, exotic beauty, and rich possibilities for both indoor and outdoor use, try America's most popular tender plant—the begonia! Here is a masterly account of the history of begonias, the origin of our hybrids, their names, detailed information on soils, potting and propagating.

THE MACMILLAN COMPANY, 60 Fifth Avenue, New York 11

Please send me \_\_\_\_\_copies of Krauss: BEGONIAS @ \$4.00.

Signed \_\_\_\_\_ Address \_\_\_\_\_

Beautify Your This Is One Begonia of hundreds of our installations. Garden FREE FOLDERS with ON REQUEST Redwood Bark We Sell **Sheet Bark** Slab Bark Sawdust FENCES — STRUCTURES AND **BARK PRODUCTS** SPLIT REDWOOD FOR ESTIMATES OR SHIPPING INFORMATION PHONE OR WRITE US REDWOOD GARDEN MATERIALS CO. — 1249 E. 6th — Los Angeles 21 MU 7711